

# LYNX HAS SNOWHOW...

... allowing you to conquer the most challenging of terrains with your Lynx sled, enjoy the great outdoors with the whole family, blow up powdery snow at top speed, haul even the heaviest of loads, and reach the finish line as the winner.

Use original Lynx accessories to customize your sled to meet your needs to the finest detail. High-quality gear designed for snowmobiling keeps you dry and warm and matches the style of your sled perfectly. Choose your favourite and ensure that Lynx Snowhow makes your winter the best possible - just the way you want it!





#### CONTENT

ACCESSORIES	4
Sport	4
Crossover	10
Touring	26
Utility	34
OILS	42
CLOTHING	44
DRIVEBELTS	50



# **SPORT**

Rave 550 • Rave 600 ACE • Rave SC 600 E-TEC • Rave RE 600 E-TEC • Rave RE 800R E-TEC



#### **TRACKS**

Increased traction for acceleration and braking.

#### TRACK, 44 MM

 $38 \times 305. \, 2.86"$  pitch. Only Rave 600 ACE, Rave 550 and Rave SC 600 E-TEC.

504152883

#### TRACK, 38 MM

38 x 305. 2.86" pitch. Only Rave 600 ACE, Rave 550 and Rave SC 600 F-TFC.

605613005

#### TRACK, 44 MM

38 x 330. 2.86" pitch. Only 2012 RE 600 E-TEC and RE 800R E-TEC

504153154

#### TRACK, 39 MM

 $38 \times 330.~2.86"$  pitch. Only 2012 RE 600 E-TEC and RE 800R F-TEC.

504153091

#### SKIS

An excellent ski for sporty trail riding. SLP SLT provides precise steering response and is the best fit for Nordic trails.

#### SKI COMPLETE SLP SLT

**605349418** Black **619400088** Yellow **619400070** White

Due to its aggressive profile, SLP Powder Pro has, for years, been the most wanted ski for racing and for those who prefer off-trail riding.

SKI COMPLETE SLP POWDER PRO 619400004 Black/red ski handle

619400033 Red 619400067 Yellow 619400071 White 619400086 Green



Ski handles for SLP Powder Pro and SLP SLT skis.

#### SKI HANDLE SLP POWDER PRO AND SLP SLT

619590078 Black 619590080 Yellow 619590087 Orange

# ELECTRICAL ACCESSORIES

Power outlets for electrical accessories.

#### 12-V POWER OUTLET

Rave RE 800 09-12, Rave RE 600 E-TEC 09-12, Rave 600/SC 600 09-12, Rave 600 ACE 12.

619590072

#### **12-V POWER OUTLET**

Wiring harness not included. **861507200** 



#### POWER OUTLET FOR HEATED VISOR

Rave RE 800 09-12, Rave RE 600 E-TEC 09-12, Rave 600/SC 600 09-12, Rave 600 ACE 12.

619590073

# ENGINE HEATERS

Protects the engine against excessive wear when starting in extremely cold weather.

#### **ENGINE HEATER**

For Rotax® 600 ACE engine. **860200367** 



# PLASTICS AND BUMPERS

Accessories for "tuning" your sled.

#### SIDEPANEL

White, Rave models 10–12. **517305012** Right **517305013** Left.



#### INDICATOR SUPPORT

White, Rave models 09–12 (excl. 550 09).

517304415



#### FRONT BUMPER

White, Rave models 09-11 (excl. 550 09). **502007065** 

#### **REAR BUMPER**

White, Rave models 09-11 (excl. 550 09). **518326356** 

#### **VENT KIT**

For more cooling capacity.
Custom-made valves allow air to pass through, but not water.
Lowers the engine room temperature.
860200328



#### **TUNNEL GRIP PLATES**

Lightweight plastic grip plates for extra side boot grip in rough riding conditions.

860200164

# WIND PROTECTION AND MIRRORS

Customise wind protection according to your needs. Mirrors for improved visibility.

#### **AIR DEFLECTORS EXTENSION KIT**

Air deflector extensions for 2012 models for maximum wind protection. Easy to remove and attach. Made of thermoformed cellular plastic.

860200435

#### **MIRRORS**

Handlebar air deflector mirror kit for 2012 models.

860200674

HANDLEBAR AIR DEFLECTORS
NEW! Larger handlebar air deflectors. Standard on 2012 models.

517305053 White 517305050 Red

#### HANDLEBAR AIR DEFLECTORS

From model years 2009–2011. **517304606** 

#### WINDSHIELD, HIGH

1-piece windshield (445 mm). Rave 550 10-12, Rave 600/SC 600 09-12, Rave RE 600/800 09-11 (not Rave RE 600 12 nor RE 800 12, due to forward steering post).



#### 860200547

#### WINDSHIELD. MEDIUM

2-piece windshield (375 mm). Use together with side deflector kit. 619560022. Rave 550 10-12, Rave 600/SC 600 09-12, Rave RE 600/800 09-11.

517304395



#### WINDSHIELD, MEDIUM

1-piece windshield (350 mm). Rave models 09-12 (not Rave RE 600 12 nor RE 800 12, due to forward steering post).

860200439



#### WINDSHIELD, MEDIUM

V-shaped (375 mm), Rave 600/SC 600 09-12, Rave 600 ACE 12, Rave RE 600/800 09-12, Rave 550 10-12. **517303608** 

#### WINDSHIELD, LOW

V-shaped (290 mm), Rave 600/SC 600 09-12, Rave 600 ACE 12, (standard on Rave RE 600/800 09-12). 517304293

#### SIDE DEFLECTORS

Side deflector kit for 2-piece windshields.. Rave 550 10-12, Rave 600/SC 600 09-12, Rave 600 ACE 12, Rave RE 600/800 09-12.

619560022

#### **BASE KIT**

For low windshield, Rave SC models 09-12.

860200089

#### **BASE KIT**

For 2-piece medium windshield, Rave RE models 09–12.

860200091

#### **ERGONOMICS**

For fine-tuning riding ergonomics.

#### HANDLEBAR RISER KIT

(165 mm)

860200526

#### HANDLEBAR RISER KIT

(115 mm)

860200268



Includes a longer cable wire.

619400073 non-E-TEC models

**619400074** E-TEC models



#### **HIGH RISE SEAT COVER**

Only for sleds with a Racingseat without trunk storage.

860200681



### SUSPENSION

Fully adjustable shock absorbers for Rave 600 ACE, 550 and SC models. KYB TA40HLCR (Take Apart High/Low Compresssion Rebound) remote reservoir shock absorbers to the front. KYB TA46HLCR remote reservoir shock absorbers to centre and rear. Consult your selected dealer for information on the full kit.

#### FRONT SHOCK ABSORBER

TA40HLCR. Does not include a spring. (ø 40 mm), Rave SC 600 E-TEC 11-12, Rave 600/SC 600 10-12, Rave 550 10-12

**619330011** Right **619330012** Left

#### **CENTRE SHOCK ABSORBER**

TA46HLCR, Rave SC 600 E-TEC 11-12, Rave 600/SC 600 10-12, Rave 550 10-12. **503192200** 

#### FRONT ARM SPRING, 60 N/MM

Rave SC 600 E-TEC 11 – 12, Rave 600/SC 600 10 – 12, Rave 550 10 – 12.

503192355

#### **SLIDING BEARING**

Rave SC 600 E-TEC 11-12, Rave 600/SC 600 10-12, Rave 550 10-12 (order 2 pcs/shock). **31094** 

#### SPRING LOCK FOR FRONT ARM SPRING

Rave SC 600 E-TEC 11-12, Rave 600/SC 600 10-12, Rave 550 10-12.

605354631

#### **REAR SHOCK ABSORBER**

TA46HLCR, Rave SC 600 E-TEC 11-12, Rave 600/SC 600 10-12, Rave 550 10-12. **503192303** 

#### REAR ARM SPRING, 65 N/MM

Rave SC 600 E-TEC 11-12, Rave 600/SC 600 10-12, Rave 550 10-12.

503192356

#### **SLIDING BEARING**

Rave SC 600 E-TEC 11-12, Rave 600/SC 600 10-12, Rave 550 10-12 (order 2 pcs/shock). **31094** 

#### SPRING LOCK FOR REAR ARM SPRING

Rave SC 600 E-TEC 11-12, Rave 600/SC 600 10-12, Rave 550 10-12.

5346750

#### **FUEL**

#### FUEL CADDY 12 L

Installation requires the mounting kit 860200283. Rave RS 09-12, Rave RE 800 09-12, Rave RE 600 ETEC 09-12, Rave 600/SC 600 09-12, Rave 600 ACE 12, Rave 550 10-12.



860200281

#### **FUEL CADDY REAR MOUNTING KIT**

Rave RS 09-12, Rave RE 800 09-12, Rave RE 600 E-TEC 09-12, Rave 600/SC 600 09-12, Rave 600 ACE 12, Rave 550 10-12.



860200283

#### **LOCKABLE FUEL CAP**

To protect your fuel. Meets latest EPA-requirements.

619590085



#### TOWING

#### HITCH

Use with heavy duty bumper 860200401. Rave RS 09-12, Rave RE 800 09-12, Rave RE 600 E-TEC 09-12, Rave LC/SC 600 09-12, Rave 600 ACE, Rave 550 10-12. 860200099



#### **HEAVY DUTY REAR BUMPER**

Rave RS 09-12, Rave RE 800 09-12, Rave RE 600 E-TEC 09-12, Rave LC/SC 600 09-12, Rave 600 ACE, Rave 550 10-12.



860200401

# **BRAKE PADS**

#### **RACING BRAKE PADS**

Rave RS 09-12, Rave RE 800 09-12, Rave RE 600 E-TEC 09-12, Rave LC/SC 600 09-12, Rave 600 ACE, Rave 550 10-12. **619690016** 



# HEATED GPS BOXES

#### **HEATED GPS-BOX**

Large. Inside: 215 mm x 89 mm, max height 60 mm.

619560013



#### **HEATED GPS-BOX**

"Wide Screen". Inside: 154 mm x 102 mm., max height 50 mm.

860200725

# CARGO BOXES AND CLEAT KITS

#### CARGO BOX, 30 L

Rave models. Includes attachment kit. Rave 550 10–12, Rave 600/800 09–12 (not compatible with 1+1 seat), (excl. Rave SC 600 E-TEC 11).

619560017



#### ATTACHMENT KIT

For a cargo box. Provides possibility to attach an additional strap to a quick-release lock (pack of 2).

860200058



EXTRA CLEAT KIT FOR TUNNEL BAG (pack of 2).

860200138



# **BAGS**

#### **SEMI-RIGID TUNNEL BAG**

Thermoformed. Attachment kit included. Rave RS 09-12, Rave RE 800 09-12, Rave RE 600 E-TEC 09-12, Rave 600/SC 600 09-12, Rave 600 ACE 12, Rave 550 10-12.



#### COVERS

#### COVER

Rave RS 08-12, Rave RE 800 09-12. Rave RE 600 E-TEC 09-12. RAVE 600 ACE 12, Rave 600/SC 600 09-12, Rave 550 10-12.

619500009

#### **COVER**

For sport sleds with 1+1 seat, Rave RE 800 09-12. Rave RE 600 F-TEC 09-12. RAVE 600 ACE 12. Rave 600/SC 600 09-12. Rave 550 10-12.

619500010



# **PASSENGER** SEATS

Take a passenger along for the ride.

#### 1+1 **SEAT**

Complete kit with rider and passenger seats, Rave 600/SC 600 09-12. Rave RE 600 09-12, Rave RE 800 09-12. Rave 550 10-12. Rave 600 ACE 12.

619590120

#### 1+1 SEAT BACKREST

For 1+1 seat 619590120. 860200060

#### **HEATED PASSENGER GRIPS**

For 1+1 seat backrest 860200060, Includes wind deflectors and installation kit.

619400065

# **ELECTRIC STARTERS**

Start your sled with a simple turn of the key.

#### **ELECTRIC STARTER KIT**

Bave BE 600 F-TEC 09-12 Rave 800R E-TEC 11-12. 619400084



# SKID PLATES AND **A-ARM PROTECTORS**

Extra protection against stumps and rocks.

#### SKID PLATE

For assertive riders who demand the utmost protection. Rave RS 09-12, Rave RE 800 09-12. Rave RE 600 E-TEC 09-12. Rave 600/SC 600 09-12. Rave 600 ACE 12. Rave 550 10-12.

619400035 Black 619400059 Red 860200411 White

#### **HEAVY DUTY PROTECTOR**

For the chain box, brake disc and original base plastics. Together with the skid plates, offers maximum protection against impacts. Rave models 09-12.

860200527





#### **PROTECTOR**

For the chain box and brake disc. Rave models 09-12. 860200419

#### A-ARM PROTECTORS

Rave models 09-12. 619590071 Black

# **TRANSMISSION**

#### **RRS SHORT SHAFT CONVERSION KIT**

Provides ability to remove driven pulley without removing countershaft. Includes gun-drilled lightweight shaft and all necessary parts &

hardware for conversion. Rave models 09-12.

860200565

#### **TEAM TSS-04 DRIVEN PULLEY**

Limited availability. Adjustments: HELIX: 56-40-0.31" and 58-42-0.31" SPRING: Black - Light Blue 180-260 Standard on 2008 and 2009 Rave RS 600 models.



Xtrim BoonDocker 800R E-TEC



#### TRACKS

Improved ability to traverse deep snow.

TRACK, 38 MM

406 x 370, 2.86" pitch. 605613006

TRACK, 39 MM

41 x 370, 2.86" pitch. 504152987

TRACK, 44 MM

38 x 370, 2.86" pitch. Only for BoonDocker 2012.

504153012

TRACK, 59 MM

41 x 370, 2.86" pitch (requires installation kit 860200637).

504153014

**59 MM TRACK INSTALLATION KIT** 

Only for BoonDocker 2012, Includes a platform for the upper attachment of a rear arm.

860200637

#### SKIS

An excellent ski for sporty trail riding. SLP SLT provides precise steering response and is the best fit for Nordic trails. The ski is complete and includes e.g. a runner. The prices are per unit.

SKI COMPLETE SLP SLT

605349418 Black 619400088 Yellow 619400070 White

Due to its aggressive profile, SLP Powder Pro has, for years, been the most wanted ski for racing and for those who prefer off-trail riding.

SKI COMPLETE SLP POWDER PRO

619400004 Black/red ski handle

619400033 Red 619400067 Yellow 619400071 White 619400086 Green



#### SKI HANDLE SLP POWDER PRO AND SLP SLT

619590078 Black 619590080 Yellow 619590087 Orange

# **ELECTRICAL ACCESSORIES**

Power outlets for electrical accessories.

**12-V POWER OUTLET** 619590072

POWER OUTLET FOR HEATED VISOR 619590073

619400017



# PLASTICS, BUM-PERS AND DECALS

#### **SIDEPANEL**

White

517305012 Right. 517305013 Left.

#### INDICATOR SUPPORT

White

517304415

#### FRONT BUMPER

White.

502007065

#### **REAR BUMPER**

White.

518326356

#### **VENT KIT**

For more cooling capacity. Custom-made valves allow air to pass

through, but not water.



#### **TUNNEL GRIP PLATES**

Lightweight plastic grip plates for extra side boot grip in rough riding conditions.

860200164

### PROTECTION KIT **FOR TRACK TUNNEL**

Protection kit for the track tunnel, Prevents the tunnel from being scratched when you use accessories on the tunnel. Standard on all 2012 BoonDocker models.



#### 860200683



# WINDSHIELDS & **DEFLECTORS**

Customise wind protection according to your needs.

#### HANDLEBAR WIND DEFLECTORS

With aluminium attachments. White. 619400081

#### WINDSHIELD, HIGH

1-piece windshield (445 mml. BoonDocker 09-11.

860200547



#### WINDSHIELD, MEDIUM

2-piece windshield (375 mm). Use together with side deflector kit 619560022. BoonDocker 11.

517304395



#### WINDSHIELD. MEDIUM

1-piece windshield (350 mm). Boon-Docker 11.

860200439



#### WINDSHIELD, MEDIUM

V-shaped (375 mm).

517303608

#### WINDSHIELD. LOW

V-shaped (290 mm), 517304293

#### SIDE DEFLECTORS

Side deflector kit for 2-piece windshields...

619560022



#### **BASE KIT**

For low windshield. 860200089



For 2-piece medium windshield. BoonDocker 09-11.



#### **ERGONOMICS**

For fine-tuning riding ergonomics.

HANDLEBAR RISER KIT (165 mm)

860200526

HANDLEBAR RISER KIT (115 mm) 860200268



#### **HIGH RISE SEAT COVER**

Only for sleds with a Racingseat without trunk storage.

860200681



#### SUSPENSION

For BoonDocker PPS rear suspension, KYB TA46HLCR (Take Apart 46mm High/Low Compression Rebound) shock absorbers. Consult vour selected dealer for information on the full kit. Complete narrowing/widening kits for the front suspension.

#### **CENTRE SHOCK ABSORBER**

TA46HLCR.

503192200

FRONT ARM SPRING. 60 N/MM 503192355

#### **SLIDING BEARING**

(order 2 pcs/shock).

31094

SPRING LOCK FOR FRONT ARM SPRING 605354631

#### REAR SHOCK ABSORBER

TA46HI CR

503192303

**REAR ARM SPRING, 65 N/MM** 503192356

#### SLIDING BEARING

forder 2 pcs/shock). 31094

#### SPRING LOCK FOR REAR ARM SPRING 5346750

#### FRONT SUSPENSION NARROWING KIT

91 cm. The narrow front suspension makes your sled more agile in deep snow or when riding on a slanting hill. The kit is especially designed for a boondocking style of riding. The shockers have been adjusted to give a softer

ride and better deep snow properties.

#### 860200557

#### FRONT SUSPENSION WIDENING KIT

107 cm. The wide front. suspension offers more stability for trail riding. The kit also provides extra stability for those last drives in the spring, when the snow is slushy and a sled with a narrow front tends to behave unstable



860200573

# **FUEL**

#### **FUEL CADDY 12 L**

Installation requires the mounting kit 860200283. 860200281



#### LOCKABLE FUEL CAP

To protect your fuel, Meets latest EPA-requirements. 619590085



#### **TOWING**

#### HITCH

Use with heavy duty bumper 860200401 (standard on Boon-Docker models).

860200099



# **BRAKE PADS**

**RACING BRAKE PADS** 619690016



Thermoformed, Attachment kit included,

619530004



# 70

# **HEATED GPS**

# **BOXES**

#### **HEATED GPS-BOX**

Large. Inside: 215 mm x 89 mm, max height 60 mm.

619560013



#### **HEATED GPS-BOX**

"Wide Screen". Inside:

154 mm x 102 mm., max height 50 mm.

860200725

# **CARGO BOXES** AND CLEAT KITS

#### CARGO BOX, 30 L

Shorter box for BoonDocker models with 1+1 seat. Includes attachment kit.

619560017



#### CARGO BOX, 38 L

Longer box for BoonDocker models with standard seat. Includes attachment kit.

619560018



# BAGS

ATTACHMENT KIT

lock (pack of 2).

860200058

**EXTRA CLEAT KIT FOR TUNNEL BAG** (pack of 2). 860200138

For a cargo box. Provides possibility to attach an additional strap to a quick-release

#### **SEMI-RIGID TUNNEL BAG**



### **COVERS**



# **PASSENGER** SEATS

Take a passenger along for the ride.

#### 1+1 SEAT

Complete kit with rider and passenger seats.



# 1+1 SEAT BACKREST

For 1+1 seat 619590120. **860200060** 



#### **HEATED PASSENGER GRIPS**

For 1+1 seat backrest 860200060. Includes wind deflectors and installation kit.

619400065

### **BUMPERS**

HEAVY DUTY FRONT BUMPER 860200542



### **ELECTRIC STARTERS**

Start your sled with a simple turn of the key.

ELECTRIC STARTER KIT 619400084



# SKID PLATES AND A-ARM PROTECTORS

Extra protection against stumps and rocks.

#### SKID PLATE

For assertive riders who demand the utmost protection.

619400035 Black 619400059 Red 860200411 White



#### **HEAVY DUTY PROTECTOR**

For the chain box, brake disc and original base plastics Together with the skid plates, offers maximum protection against impacts.

860200527

# ists.

#### **PROTECTOR**

For the chain box and brake disc. **860200419** 

A-ARM PROTECTORS 619590071 Black

### **TRANSMISSION**

# QRS SHORT SHAFT CONVERSION KIT

Provides ability to remove driven pulley without removing countershaft. Includes gun-drilled lightweight shaft and all necessary parts & hardware for conversion.

860200565



#### **TEAM TSS-04 DRIVEN PULLEY**

Limited availability.
Adjustments:
HELIX: 56-40-0.31" and 58-42-0.31"
SPRING: Black – Light Blue 180-260
Standard on 2008 and 2009 Rave RS 600 models.

# **CROSSOVER**

Xtrim 550 • Xtrim 600 ACE • Xtrim SC 600 E-TEC



#### TRACKS

Improved ability to traverse deep snow.

TRACK, 38 MM

406 x 370, 2.86" pitch. 605613006

TRACK, 39 MM

41 x 370, 2.86" pitch.

504152987

TRACK. 44 MM

38 x 370, 2.86" pitch. 504153012

TRACK. 59 MM

41 x 370, 2.86" pitch (requires installation kit 860200637). Only for 2012 models.

504153014

#### **59 MM TRACK INSTALLATION KIT**

Only for 2012 Xtrim models. Includes a platform for the upper attachment of a rear arm.

860200637

### SKIS

An excellent ski for sporty trail riding, SLP SLT provides precise steering response and is the best fit for Nordic trails. The ski is complete and includes e.g. a runner.

SKI COMPLETE SLP SLT 605349418 Black

619400088 Yellow 619400070 White

Due to its aggressive profile, SLP Powder Pro has, for years, been the most wanted ski for racing and for those who prefer off-trail riding.

SKI COMPLETE SLP POWDER PRO

619400004 Black/red ski handle

619400033 Red 619400067 Yellow

619400071 White

619400086 Green



#### SKI HANDLE SLP POWDER PRO AND SLP SLT

619590078 Black 619590080 Yellow 619590087 Orange

# **ELECTRICAL ACCESSORIES**

Power outlets for electrical accessories.

#### 12-V POWER OUTLET

Xtrim SC 600 E-TEC 09-12, Xtrim SC 800 09-12, Xtrim 600 ACE 12, Xtrim 550

619590072

#### 12-V POWER OUTLET

Wiring harness not included. 861507200



#### POWER OUTLET FOR HEATED VISOR

Xtrim SC 600 F-TEC 09-12 Xtrim SC 800 09-12 Xtrim 600 ACF 12

619590073

**WORK LIGHT KIT** All models 07-12. 619400017



# **ENGINE HEATERS**

Protects the engine against excessive wear when starting in extremely cold weather.

#### **ENGINE HEATER**

For Rotax 600 ACE engines. 860200367

# **PLASTICS** AND BUMPERS

Accessories for "tuning" your sled.

#### SIDEPANEL

White, Xtrim-models 10-12. 517305012 Right 517305013 Left.



#### **INDICATOR SUPPORT**

White, Xtrim models 09-12 (not 550 09).

517304415

#### FRONT BUMPER

White, Xtrim models 09-11 (not 550 09).

502007065

#### REAR BUMPER

White, Xtrim models 09-11 (not 550 09).

518326356

#### **VENT KIT**

For more cooling capacity. Custommade valves allow air to pass through, but not water. Lowers the engine room temperature

860200328



#### **TUNNEL GRIP PLATES**

Lightweight plastic grip plates for extra side boot grip in rough riding conditions.

860200164

# PROTECTION KIT FOR TRACK TUNNEL

Xtrim 09-12. Protection kit for the track tunnel. Prevents the tunnel from being scratched when you use accessories on the tunnel. Standard on 2012 Xtrim models.

860200683



# WIND PROTECTION AND MIRRORS

Customise wind protection according to your needs. Mirrors for improved visibility.

#### AIR DEFLECTORS EXTENSION KIT

Air deflector extensions for 2012 models for maximum wind protection. Easy to remove and attach. Made of thermoformed cellular plastic.

860200435

#### **MIRRORS**

Handlebar air deflector mirror kit for 2012 models.

860200674



#### HANDLEBAR AIR DEFLECTORS

NEW! Larger handlebar air deflectors.

517305053 White 517305050 Red

#### **HANDLEBAR AIR DEFLECTORS**

From model years 2009-2011.

517304606

#### WINDSHIELD. HIGH

1-piece windshield (445 mm). Xtrim SC 600/800 09-12, Xtrim 600 ACE 12, Xtrim 550 10-12.

860200547



#### WINDSHIELD. MEDIUM

2-piece windshield (375 mm). Use together with side deflector kit 619560022. Xtrim SC 600/800 09–12, Xtrim 600 ACE 12. Xtrim 550 10–12.

517304395



#### WINDSHIELD. MEDIUM

1-piece windshield (350 mm). Xtrim models 09–12.

860200439



#### WINDSHIELD, MEDIUM

V-shaped (375 mm), Xtrim SC 600/800 09-12, Xtrim 600 ACE 12 (standard on Xtrim 550 10-12).

517303608

#### WINDSHIELD, LOW

V-shaped (290 mm), Xtrim SC 600/800 09-12, Xtrim 550 10-12.

517304293

#### **SIDE DEFLECTORS**

Side deflector kit for 2-piece windshields.. Xtrim SC 600/800 09-12, Xtrim 600 ACE 12, Xtrim 550 10-12.

619560022

#### **BASE KIT**

For low windshield, Xtrim models 09-12.

860200089

#### **BASE KIT**

For 2-piece medium windshield, Xtrim models 09-12.



#### **ERGONOMICS**

For fine-tuning riding ergonomics.

#### HANDLEBAR RISER KIT

(165 mm)

860200526

#### HANDLEBAR RISER KIT

(115 mm) 860200268



#### ADJUSTABLE HANDLEBAR RISER


115 mm. Xtrim 09–12. Includes a longer cable wire.

**619400073** non-E-TEC models **619400074** E-TEC models

#### **HIGH RISE SEAT COVER**

Only for sleds with a Racing seat without trunk storage.

860200681



### SUSPENSION

Fully adjustable shock absorbers for Xtrim 550 11–12-, Xtrim SC 600 E-TEC 11–12- and Xtrim 600 ACE 12 models. KYB TA40HLCR (Take Apart High/Low Compresssion Rebound) remote reservoir shock absorbers to the front. KYB TA46HLCR remote reservoir shock absorbers to centre and rear. Consult your selected dealer for information on the full kit.

#### FRONT SHOCK ABSORBER

TA40HLCR. Does not include a spring. (ø 40 mm). **619330011** Right **619330012** Left

#### **CENTRE SHOCK ABSORBER**

TA46HLCR.

503192200

FRONT ARM SPRING, 60 N/MM 503192355

#### SLIDING BEARING

(order 2 pcs/shock). **31094** 

31094

# SPRING LOCK FOR FRONT ARM SPRING 605354631

**REAR SHOCK ABSORBER** 

TA46HLCR.

503192303

REAR ARM SPRING, 65 N/MM 503192356

#### **SLIDING BEARING**

(order 2 pcs/shock). **31094** 

#### SPRING LOCK FOR REAR ARM SPRING 5346750

#### FRONT SUSPENSION NARROWING KIT

91 cm. The narrow front suspension makes your sled more agile in deep snow or when riding on a slanting hill. The kit is especially designed for a boondocking style of riding. The shockers have been adjusted to give a softer ride and better deep snow properties.



#### 860200557

#### FRONT SUSPENSION WIDENING KIT

107 cm. The wide front suspension offers more stability for trail riding. The kit also provides extra stability for those last drives in the spring, when the snow is slushy and a sled with a narrow front tends to behave unstable.

860200573

#### SWAY BAR QUICK DISCONNECT LINK KIT

Kit allows you to utilize the benefits of a sway bar on rough trails, and quickly disconnect it for sidebilling.



#### **FUEL**

#### **FUEL CADDY 12 L**

Xtrim SC 600 E-TEC 09-12, Xtrim600 ACE 12, Xtrim SC 800 09-12.





#### **LOCKABLE FUEL CAP**

To protect your fuel. Meets latest EPA-requirements.

619590085



# TOWING

#### HITCH

Use with heavy duty bumper 860200401 (hitch and bumper standard on Xtrim models).

860200099



# CARGO BOXES AND CLEAT KITS

#### CARGO BOX. 30 L

Shorter box for Xtrim models equipped with 1+1 seat. Includes attachment kit. Xtrim 550 10–12, Xtrim 600/800 09–12.

619560017



#### CARGO BOX, 38 L

Longer box for Xtrim models with standard seat. Includes attachment kit. Xtrim 550 10–12, Xtrim 600/800 09–12.

619560018



#### ATTACHMENT KIT

For a cargo box. Provides possibility to attach an additional strap to a quick-release lock (pack of 2).

860200058



# EXTRA CLEAT KIT FOR TUNNEL BAG

(pack of 2). **860200138** 



### **BRAKE PADS**

RACING BRAKE PADS



# **BAGS**

#### **SEMI-RIGID TUNNEL BAG**

Thermoformed. Attachment kit included.

619530004



# HEATED GPS BOXES

#### **HEATED GPS-BOX**

Large. Inside: 215 mm x 89 mm, max height 60 mm.

619560013



#### **HEATED GPS-BOX**

"Wide Screen". Inside: 154 mm x 102 mm., max height 50 mm.

860200725

# **COVERS**





# **PASSENGER** SEATS

1+1 SEAT 619400047



#### 1+1 SEAT BACKREST For 1+1 seat 619590120. 860200060



#### **HEATED PASSENGER GRIPS**

For 1+1 seat backrest 860200060, Includes wind deflectors and installation kit.

619400065

# **BUMPERS**

**HEAVY DUTY FRONT** BUMPER 860200542



# REWIND STARTER KITS

**REWIND STARTER KIT** Xtrim 600 E-TEC 09-12. 860200111



# SKID PLATES AND A-**ARM PROTECTORS**

Extra protection against stumps and rocks.

#### SKID PLATE

For assertive riders who demand the utmost protection.

619400035 Black 619400059 Red 860200411 White



#### **HEAVY DUTY PROTECTOR**

For the chain box, brake disc and original base plastics. Together with the skid plates, offers maximum protection against impacts.



860200527


#### **PROTECTOR**

For the chain box and brake disc. 860200419

**A-ARM PROTECTORS** 619590071 Black

# TRANSMISSION

#### **ORS SHORT SHAFT CONVER-**SION KIT





860200565

#### **TEAM TSS-04 DRIVEN PULLEY**

Limited availability. Adjustments: HELIX: 56-40-0.31" and 58-42-0.31" SPRING: Black - Light Blue 180-260 Standard on 2008 and 2009 Rave RS 600 models. 417127104

# **CROSSOVER**

Xtrim Commander 600 E-TEC • Xtrim Commander Limited 600 E-TEC





#### **TRACKS**

Improved ability to traverse deep snow.

TRACK, 32 MM

500 x 392, 2.86" pitch.

504152817

TRACK, 38 MM

500 x 392, 2.86" pitch. Standard on 12 Commander model. 605613004

STUDDED TRACK, 38 MM

500 x 392, 2.86" pitch. Requires tunnel protection kit 504153120.

504153037

### SKIS

An excellent ski for sporty trail riding. SLP SLT provides precise steering response and is the best fit for Nordic trails. The ski is complete and includes e.g. a runner.

SKI COMPLETE SLP SLT

605349418 Black 619400088 Yellow 619400070 White

Due to its aggressive profile, SLP Powder Pro has, for years, been the most wanted ski for racing and for those who prefer off-trail riding.

SKI COMPLETE SLP POWDER PRO

619400004 Black/red ski handle

619400033 Red

619400067 Yellow 619400071 White

619400086 Green



SKI HANDLE SLP POWDER PRO AND SLP SLT

619590078 Black 619590080 Yellow 619590087 Orange

**ADJ SKI SKIN** 250 mm.

605153964



# **ELECTRICAL ACCESSORIES**

Power outlets for electrical accessories.

#### 12-V POWER OUTLET

For rear box. Wiring harness not included.

861507200



WORK LIGHT KIT 619400017



**ELECTRIC HORN** 860200286

# WIND PROTECTION AND MIRRORS

Customise wind protection according to your needs. Mirrors for improved visibility.

MIRROR 619400057



#### WINDSHIELD, HIGH

(445 mm). Includes base kit and integrated side deflectors.

860200438



#### WINDSHIELD, MEDIUM

(350 mm). Includes base kit and integrated side deflectors.

860200453



#### WINDSHIELD, EXTRA HIGH

(629 mm), 1-piece, Includes base kit and integrated side deflectors. 860200555



#### **ERGONOMICS**

For fine-tuning riding ergonomics.

ADJUSTABLE HANDLEBAR RISER 180 mm. 619400056



### **FUEL**

#### **FUEL CADDY 12 L**

Use with rack 619400053. **860200281** 



#### RACK

For tunnel bag or fuel caddy. To be mounted instead of passenger seat.

619400053



#### **LOCKABLE FUEL CAP**

To protect your fuel. Meets latest EPArequirements.

619590085



# **SHOVELS**

#### SHOVEL MOUNTING KIT

Standard on Commander Limited model.

860200322



# SHOVEL WITH SAW HANDLE

Lightweight shovel with retractable saw handle. Standard on Commander Limited model.

860200574



#### **CARGO BOXES**

An easy way to increase your sled's cargo capacity.

#### CARGO BOX, 45 L

For rear mounting. Frostproof plastic. Standard on Commander Limited model.

619560023



#### **RACK & NET FOR CARGO BOX**

For box 619560023. Net mounts inside the lid.

511000730



#### CARGO BOX LOCK

For box 619560023.

511000729

#### CARGO BOX, 20 L

To be mounted instead of passenger seat.

860200682



#### HIGH REAR RACK 619400064



#### **RACK**

For tunnel bag or fuel caddy. To be mounted instead of passenger seat.

619400053



# COVERS



# HEATED GPS BOXES

Cold will not keep you from finding your destination.

#### **HEATED GPS-BOX**

Large. Inside: 215 mm x 89 mm, max height 60 mm.

619560013



#### **HEATED GPS-BOX**

"Wide Screen". Inside: 154 mm x 102 mm., max height 50 mm. **860200725** 

#### BAGS

#### **SEMI-RIGID TUNNEL BAG**

Thermoformed. Attachment kit included. Use with rack 619400053.

619530004



# PASSENGER SEATS

Take a passenger along for the ride.

#### 1+1 SEAT, COMPLETE

Includes a seat, backrest, air deflectors and heated grips. **619400068** 



#### 1+1 LIGHT SEAT

Small handgrips, backrest not included.

860200543



#### **HEATED HANDGRIP KIT**

For Commander Limited models 10–12. **860200553** 

# REWIND STARTER KITS

#### **REWIND STARTER KIT**

Requires Guide Tube Weld 512060451. Standard on Commander Limited model.

860200111



# SKID PLATES AND PROTECTORS

Extra protection against stumps and rocks.

**SKID PLATE** 

860200549 Black

860200552 White

#### **HEAVY DUTY PROTECTOR**

For gearbox and brakedisc. **860200550** 

HEAVY DUTY FRONT BUMPER 860200537



A-ARM PROTECTORS 619590071 Black

# TOWING

#### MULTIWINCH

Front installation with heavy duty bumper 860200537.





Adventure LX 600 ACE



#### SKIS

An excellent ski for sporty trail riding. SLP SLT provides precise steering response and is the best fit for Nordic trails. The ski is complete and includes e.g. a runner.

SKI COMPLETE SLP SLT 605349418 Black 619400088 Yellow 619400070 White



SKI HANDLE SLP POWDER PRO AND SLP SLT 619590078 Black 619590080 Yellow

619590087 Orange

# **ELECTRICAL** ACCESSORIES

Power outlets for electrical accessories.

12-V POWER OUTLET 619590072





POWER OUTLET FOR HEATED VISOR 619590073

**WORK LIGHT KIT** 619400017



# **ENGINE** HEATERS

Protects the engine against excessive wear when starting in extremely cold weather

**ENGINE HEATER** For Rotax 600 ACE engines. 860200367



# **PLASTICS AND BUMPERS**

Accessories for "tuning" your sled.

INDICATOR SUPPORT \/\/hit.e 517304415



FRONT BUMPER

\//hite


502007065



#### **VENT KIT**

For more cooling capacity. Custom-made valves allow air to pass through, but not water. Lowers the engine room temperature.

860200328



# WINDSHIELDS & **DEFLECTORS**

Customise wind protection according to your needs.

#### WINDSHIELD, HIGH

1-piece windshield (445 mm). 860200547



#### WINDSHIELD. MEDIUM

2-piece windshield (375 mm). Use together with side deflector kit 619560022.

517304395



1-piece windshield (350 mm). 860200439





#### WINDSHIELD, MEDIUM

V-shaped (375 mm).

517303608

#### WINDSHIELD, LOW

V-shaped (290 mm).

517304293

#### SIDE DEFLECTORS

Side deflector kit for 2-piece windshields...

619560022

#### **BASE KIT**

For low windshield

860200089



For 2-piece medium windshield.

860200091



### **ERGONOMICS**

For fine-tuning riding ergonomics.

#### HANDLEBAR RISER KIT

(165 mm)

860200526

#### HANDLEBAR RISER KIT

(115 mm) 860200268

#### **ADJUSTABLE** HANDLEBAR RISER

115 mm. Includes a longer cable wire

619400073



# SUSPENSION

#### ADVENTURE LX 600 ACE 2012 ONLY

KYB TA46HLCR (Take Apart High/Low Compression Rebound) remote reservoir shock absorbers for 2012 Adventure LX 600 ACE model.

#### **CENTRE SHOCK ABSORBER**

TA46HLCR

503192200

#### FRONT ARM SPRING, 60 N/MM 503192355

#### **SLIDING BEARING**

(order 2 pcs/shock). 31094

#### SPRING LOCK FOR FRONT ARM SPRING 605354631

#### REAR SHOCK ARSORRER

TA46HI CR

503192303

#### REAR ARM SPRING, 65 N/MM 503192356

#### **SLIDING BEARING**

forder 2 pcs/shock). 31094

#### SPRING LOCK FOR REAR ARM SPRING 5346750

#### FUEL

#### **LOCKABLE FUEL CAP**

To protect your fuel. Meets latest EPArequirements.

619590085



# **TOWING**

#### HITCH

Use with heavy duty bumper 860200401. Adventure 600 ACE 11.

860200099



#### **HEAVY DUTY REAR BUMPER**

Adventure 600 ACE 11.

860200401



#### HITCH

Fastening bolts (4 x M8 45 mm) not included.

#### **BRAKE PADS**

**RACING BRAKE PADS** 619690016



### COVERS

COVER 280000509



# **HEATED GPS** BOXES

#### HEATED GPS-ROX

Large. Inside: 215 mm x 89 mm, max height 60 mm.

619560013



#### **HEATED GPS-BOX**

"Wide Screen". Inside: 154 mm x 102 mm., max height 50 mm. 860200725

# **CARGO BOXES AND CLEAT KITS**

#### **CARGO BOX**

Includes attachment kit. Adventure 600 ACE 11 only. 619560025

#### **CARGO BOX**

Includes attachment kit. Adventure LX 600 ACE 12 only.

860200516



#### ATTACHMENT KIT

For a cargo box. Provides possibility to attach an additional strap to a quick-release lock (pack of 2).

860200058



#### **EXTRA CLEAT KIT FOR TUNNEL BAG** (pack of 2).

860200138



### BUMPERS

**HEAVY DUTY FRONT** RUMPER 860200542



# SKID PLATES AND A-ARM PROTECTORS

Extra protection against stumps and rocks.

#### **SKID PLATE**

For assertive riders who demand the utmost protection.

619400035 Black 619400059 Red 860200411 White



#### HEAVY DUTY PROTECTOR

For the chain box, brake disc and original base plastics. Together with the skid plates, offers maximum protection against impacts.

860200527



#### PROTECTOR

For the chain box and brake disc. 860200419

**A-ARM PROTECTORS** 619590071 Black

# **TRANSMISSION**

#### **ORS SHORT SHAFT CONVERSION KIT**

Provides ability to remove driven pulley without removing countershaft. Includes gun-drilled lightweight shaft and all necessary parts & hardware for conversion.



# **TOURING**

Adventure Grand Tourer 600 E-TEC • Adventure Grand Tourer 1200 4-TEC



#### **TRACKS**

Improved ability to traverse deep snow.

#### TRACK, 32 MM

500 x 392, 2.86" pitch. Standard on 12 Grand Tourer model.

504152817

#### TRACK, 38 MM

500 x 392, 2.86" pitch.

605613004

#### STUDDED TRACK, 38 MM

 $500 \times 392$ , 2.86" pitch. Requires tunnel protection kit 504153120

504153037

#### SKIS

An excellent ski for sporty trail riding. SLP SLT provides precise steering response and is the best fit for Nordic trails. The ski is complete and includes e.g. a runner.

### SKI COMPLETE SLP SLT 605349418 Black

619400088 Yellow 619400070 White

Due to its aggressive profile, SLP Powder Pro has, for years, been the most wanted ski for racing and for those who prefer off-trail riding.

#### SKI COMPLETE SLP POWDER PRO

**619400004** Black/red ski handle **619400033** Red

**619400067** Yellow **619400071** White **619400086** Green



#### SKI HANDLE SLP POWDER PRO AND SLP SLT

619590078 Black 619590080 Yellow 619590087 Orange

# ELECTRICAL ACCESSORIES

Power outlets for electrical accessories.

#### 12-V POWER OUTLET

For rear box. Wiring harness not included

861507200

WORK LIGHT KIT





# WIND PROTECTION AND MIRRORS

Customise wind protection according to your needs. Mirrors for improved visibility.

MIRROR 619400057



#### WINDSHIELD. HIGH

(445 mm). Includes base kit and integrated side deflectors.

860200438



#### WINDSHIELD, MEDIUM

(350 mm). Includes base kit and integrated side deflectors.

860200453



#### WINDSHIELD, EXTRA HIGH

(629 mm). 1-piece. Includes base kit and integrated side deflectors.

860200555



# **FUEL**

#### **FUEL CADDY 12 L**

Use with rack 619400053. **860200281** 



#### RACK

For tunnel bag or fuel caddy. To be mounted instead of passenger

619400053



#### **LOCKABLE FUEL CAP**

To protect your fuel. Meets latest EPA-requirements.

619590085



### **SHOVELS**

#### SHOVEL MOUNTING KIT 860200322



#### SHOVEL WITH SAW HANDLE

Lightweight shovel with retractable saw handle.

860200574



# CARGO

An easy way to increase your sled's cargo capacity.

#### **CARGO BOX, 45 L**

For rear mounting. Frostproof plastic. 619560023

# **RACK & NET FOR CARGO BOX**

For box 619560023. Net mounts inside the lid

511000730



#### CARGO BOX LOCK

For box 619560023.

511000729

#### CARGO BOX, 20 L

To be mounted instead of passenger seat.

860200682



#### **HIGH REAR RACK** 619400064



#### RACK

For tunnel bag or fuel caddy. To be mounted instead of passenger seat.

619400053



# **HEATED GPS** BOXES

Cold will not keep you from finding your destination.

#### **HEATED GPS-BOX**

Large. Inside: 215 mm x 89 mm, max height 60 mm.

619560013



#### **HEATED GPS-BOX**

"Wide Screen". Inside: 154 mm x 102 mm., max height 50 mm.

860200725

## **BAGS**

#### **SEMI-RIGID TUNNEL BAG**

Thermoformed, Attachment kit included. Use with rack 619400053.



# REWIND STARTER KITS

#### **REWIND STARTER KIT**

Requires Guide Tube Weld 512060451. Adventure Grand Tourer 600 E-TEC only. **860200111** 



# SKID PLATES AND PROTECTORS

Extra protection against stumps and rocks.

SKID PLATE 860200549 Black 860200552 White

#### **HEAVY DUTY PROTECTOR**

For gearbox and brakedisc.

860200550

HEAVY DUTY FRONT BUMPER 860200537



A-ARM PROTECTORS 619590071 Black

### **TOWING**

#### MULTIWINCH

Front installation with heavy duty bumper 860200537.

619400069



#### **TRANSMISSION**

# QRS SHORT SHAFT CONVERSION KIT

Provides ability to remove driven pulley without removing countershaft. Includes gun-drilled lightweight



# ENGINE HEATERS

Protects the engine against excessive wear when starting in extremely cold weather.

#### **ENGINE HEATER**

For Rotax 1200 4-TEC engines. **860200367** 





59 YETI 550 • 59 YETI 600 ACE • 69 YETI 600 ACE



#### **TRACKS**

Improved ability to traverse deep snow.

#### TRACK, 32 MM

60 x 396. 69 YETI 600 ACE only (standard 2012 model). 13081

#### TRACK, 32 MM

500 x 392, 2.86" pitch. 59 YETI only (standard on 2012 models)

504152817

#### TRACK, 38 MM

500 x 392, 2.86" pitch, 59 YETI only. 605613004

#### STUDDED TRACK, 38 MM

500 x 392, 2.86" pitch, 59 YETI only, Requires tunnel protection kit 504153120.

504153037

#### **ADJ SKI SKIN** 250 mm. 605153964



# **ELECTRICAL ACCESSORIES**

Power outlets for electrical accessories.

#### 12-V POWER OUTLET

For rear box. Wiring harness not included.

861507200



**WORK LIGHT KIT** 619400017



#### SKIS

An excellent ski for sporty trail riding. SLP SLT provides precise steering response and is the best fit for Nordic trails. The ski is complete and includes e.a. a runner.

# SKI COMPLETE SLP SLT

605349418 Black 619400088 Yellow 619400070 White

Due to its aggressive profile, SLP Powder Pro has, for years, been the most wanted ski for racing and for those who prefer off-trail riding.

#### SKI COMPLETE SLP POWDER PRO

619400004 Black/red ski handle

619400033 Red 619400067 Yellow

619400071 White 619400086 Green



SKI HANDLE SLP POWDER PRO AND SLP SLT 619590078 Black

619590080 Yellow 619590087 Orange

# WIND PROTECTION AND MIRRORS

Customise wind protection according to your needs. Mirrors for improved visibility.

MIRROR 619400057



#### WINDSHIELD, HIGH

(445 mm). Includes base kit and integrated side deflectors.

860200438



#### WINDSHIELD, MEDIUM

(350 mm). Includes base kit and integrated side deflectors. 860200453



#### WINDSHIELD, EXTRA HIGH

(629 mm). 1-piece. Includes base kit and integrated side deflectors. Standard on 59 YE and 69 YETI.



#### **ERGONOMICS**

For fine-tuning riding ergonomics.

**ADJUSTABLE** HANDLEBAR RISER

180 mm. Standard on 69 YETI 600 ACE.

619400056

# TOWING

#### MULTIWINCH

Front installation with heavy duty bumper 860200537.

619400069



### **FUEL**

#### **FUEL CADDY 12 L**

Use with rack 619400053 860200281



#### **RACK**

For tunnel bag or fuel caddy. 619400053



#### **LOCKABLE FUEL CAP**

To protect your fuel. Meets latest EPA-requirements. 619590085



# **SHOVELS**

#### SHOVEL MOUNTING KIT 860200322



#### SHOVEL WITH SAW HANDLE

Lightweight shovel with retractable saw handle. 860200574



# CARGO

An easy way to increase your sled's cargo capacity.



For rear mounting. Frostproof plastic.

619560023

#### **RACK & NET FOR CARGO** RNX

For box 619560023. Net mounts inside the lid

511000730



#### **CARGO BOX LOCK**

For box 619560023.

511000729

#### CARGO BOX, 20 L

To be mounted instead of passenger seat...

860200682



#### **HIGH REAR RACK**

59 YETI only. 619400064

#### RACK

For tunnel bag or fuel caddy. 619400053



### HEATED GPS BOXES

Cold will not keep you from finding your destination.

#### **HEATED GPS-BOX**

Large. Inside: 215 mm x 89 mm, max height 60 mm.

619560013



### **HEATED GPS-BOX**

"Wide Screen". Inside: 154 mm x 102 mm., max height 50 mm. **860200725** 

### **BAGS**

619530004

#### **SEMI-RIGID TUNNEL BAG**

Thermoformed. Attachment kit included. Use with rack 619400053.



### PASSENGER SEATS

Take a passenger along for the ride.

#### 1+1 SEAT. COMPLETE

Includes a seat, backrest, air deflectors and heated grips. **619400068** 



#### 1+1 LIGHT SEAT

Small handgrips, backrest not included.

860200543



#### **HEATED HANDGRIP KIT**

For 1+1 light seat 860200543. Backrest not included. **860200553** 

# SKID PLATES AND PROTECTORS

The heavy duty bumper provides extra protection when driving in dense forest.

#### SKID PLATE

For 59 YETI. **860200544** 

**SKID PLATE**For 69 YETI. **860200691** 



**HEAVY DUTY FRONT BUMPER** 

59 YETI and 69 YETI.

860200391

### **COVERS**



### ENGINE HEATERS

Protects the engine against excessive wear when starting in extremely cold weather.

#### **ENGINE HEATER**

For Rotax 600 ACE engines. **860200367** 





49 Ranger 600 ACE • 49 Ranger 600 E-TEC



### **TRACKS**

Improved ability to traverse deep snow.

**TRACK, 59 MM**41 x 391. 49 Ranger 2012 model only. **504153015** 

### SKIS

An excellent ski for sporty trail riding. SLP SLT provides precise steering response and is the best fit for Nordic trails. The ski is complete and includes e.g. a runner.

SKI COMPLETE SLP SLT 605349418 Black 619400088 Yellow 619400070 White

Due to its aggressive profile, SLP Powder Pro has, for years, been the most wanted ski for racing and for those who prefer off-trail riding.

### SKI COMPLETE SLP POWDER PRO

**619400004** Black/red ski handle **619400033** Red

619400067 Yellow 619400071 White 619400086 Green



SKI HANDLE SLP POWDER PRO AND SLP SLT 619590078 Black

**619590078** Black **619590080** Yellow **619590087** Orange

ADJ SKI SKIN 250 mm. 605153964



# ELECTRICAL ACCESSORIES

Power outlets for electrical accessories.

12-V POWER OUTLET 619590072

# POWER OUTLET FOR HEATED VISOR 619590073

WORK LIGHT KIT



### ENGINE HEATERS

Protects the engine against excessive wear when starting in extremely cold weather.

**ENGINE HEATER** 

For Rotax 600 ACE engines. 860200367



### PLASTICS AND BUMPERS

Accessories for "tuning" your sled.

**SIDEPANEL** 

517305012 Right 517305013 Left



INDICATOR SUPPORT

White **517304415** 



FRONT BUMPER

White

502007065

#### **TUNNEL GRIP PLATES**

Lightweight plastic grip plates for extra side boot grip in rough riding conditions.

#### VENT KIT

For more cooling capacity. Custommade valves allow air to pass through, but not water. Lowers the engine room temperature.

860200328



### **WINDSHIELDS**

Customise wind protection according to your needs.

WINDSHIELD, HIGH

1-piece windshield (445 mm). 860200547



#### WINDSHIELD, MEDIUM

1-piece windshield (350 mm). **860200439** 



### **ERGONOMICS**

For fine-tuning riding ergonomics.

HANDLEBAR RISER KIT

(165 mm)

860200526

HANDLEBAR RISER KIT

(115 mm) 860200268



### ADJUSTABLE HANDLEBAR RISER

115 mm. Includes a shorter cable wire.

**619400073** ACE model **619400074** E-TEC model



### **FUEL**

#### LOCKABLE FUEL CAP

To protect yo<mark>ur fuel.</mark> Meets latest EPA-requirements.

619590085



### SUSPENSION

For brisk trail riding we recommend trail-calibrated KYB TA46HLCR (Take Apart High/Low Compression Rebound) remote reservoir shock absorbers for rear suspension. Consult your selected dealer for information on the full kit. The front suspension widening kit is also recommended as it improves sleds stability on trail.

#### **CENTRE SHOCK ABSORBER**

TA46HLCR.

503192200

FRONT ARM SPRING, 60 N/MM 503192355

#### **SLIDING BEARING**

(order 2 pcs/shock). **31094** 

SPRING LOCK FOR FRONT ARM SPRING 605354631

#### REAR SHOCK ABSORBER

TA46HLCR.

503192303

REAR ARM SPRING, 65 N/MM 503192356

#### **SLIDING BEARING**

(order 2 pcs/shock). 31094

SPRING LOCK FOR REAR ARM SPRING 5346750

#### FRONT SUSPENSION WIDENING KIT

107 cm. The wide front suspension offers more stability for trail riding. The kit also provides extra stability for those last drives in the spring, when the snow is slushy and a sled with a narrow front tends to behave unstable





### **BRAKE PADS**

**RACING BRAKE PADS** 619690016



#### PASSENGER BACKREST KIT

BACKRESTS

With light passenger grips. 860200554



#### **HEATED HANDGRIP KIT**

Backrest not included

860200553

### **HEATED GPS** BOXES

#### **HEATED GPS-BOX**

Large. Inside: 215 mm x 89 mm, max height 60 mm.

619560013



### **HEATED GPS-BOX**

"Wide Screen" Inside: 154 mm x 102 mm., max height 50 mm.

860200725

### **BUMPERS**

**HEAVY DUTY FRONT BUMPER** 860200542



### **CARGO BOXES AND CLEAT KITS**

#### CARGO ROX

Includes attachment kit. 860200516



#### ATTACHMENT KIT

For a cargo box. Provides possibility to attach an additional strap to a quick-release lock (pack of 2).

860200058



### **EXTRA CLEAT KIT FOR TUNNEL BAG** (pack of 2).

860200138



### COVERS

COVER 280000509



## SKID PLATES AND **PROTECTORS**

Extra protection against stumps and rocks.

#### SKID PLATE

Black (2-piece). 860200540

#### **PROTECTOR**

For the chain box and brake disc. 860200419



### **TRANSMISSION**

# ORS SHORT SHAFT CONVERSION

Provides ability to remove driven pulley without removing countershaft. Includes gun-drilled lightweight shaft and all necessary parts & hardware for conversion.

860200565




### **TEAM TSS-04 DRIVEN PULLEY**

Limited availability.

Adjustments:

HELIX: 56-40-0.31" and 58-42-0.31" SPRING: Black - Light Blue 180-260 Standard on 2008 and 2009 Rave RS 600 models.

# OILS





### **XPS 2-STROKE FULL SYNTHETIC OIL**

Full synthetic XPS 2-cycle oil provides the ultimate in wear protection – which is absolutely critical in E-TEC® applications where less oil is used. Full synthetic XPS has extra detergency to provide optimum engine cleanliness and anti wear additives for longer engine life. The very best product for E-TEC engines, while providing superior performance in all BRP 2-cycle engines with this high performance, low smoke, low odor formula.

**619590106** 946 ml **619590107** 3 785 ml



#### **XPS 2-STROKE MINERAL OIL**

Formulated and developed to work specifically in an oil injection environment. Flows at -40 °C and offers optimal lubrication at all running temperatures for carbureted engines. Can also be used as a pre-mix.

**619590100** 946 ml **619590101** 3 785 ml





#### **XPS 2-STROKE SYNTHETIC BLEND OIL**

Premium 2-stroke synthetic blend. This 2-stroke synthetic blend formulation was developed specifically for Rotax E-TEC, SDI and Power T.E.K.™ engines and delivers ultimate performance. It extends engine life and reduces smoke emissions and combustion deposits compared to conventional oils.

**619590103** 946 ml **619590104** 3 785 ml





# XPS 4-STROKE SYNTHETIC OIL - ALL CLIMATE GRADE

Unlike other ordinary 4-stroke motor oils, XPS synthetic 4-stroke oil is specifically engineered to meet the particular lubrication requirements of Ski-Doo snowmobiles equipped with Rotax 4-TEC 4-stroke engines. Provides easier starting in very cold temperatures.

**619590114** 946 ml **619590115** 3 785 ml

# **CLOTHING**

Lynx snowmobile wear is made from Öko-Tex certified fabrics and contains no toxic components or allergy-inducing dyes. Environmental aspects have been taken into consideration in manufacture. Lynx snowmobile wear always has taped seams, embroideries and logos. The outer shell layer is composed of durable 600D laminated polyester with water and dirt repellent Teflon coating. The clothes are breathable, water-proof and windproof. They will not rustle or harden even in extremely cold weather. Lynx snowmobile wear has been specifically designed for snowmobiling. Riding posture and guards worn under the clothes have been taken into account in the sizing.







#### **DENALI SHELL JACKET**

Designed together with racers for racing and sport usage. ProTec technology: waterproof, windproof and breathable. Water and dirt rejecting Teflon coating. All seams taped. Excellent fit. Jacket with underarm and back ventilation, removable racing number plate on the back and timecard pocket on the left sleeve. Snow lock at the jacket waist. Lynx rubber logos and reflective details.

650076\_30 • XS-3XL

### **DENALI TROUSERS**

Designed together with racers for racing and sport usage. Insulation in trousers:  $40~g/m^2$ . Snow lock on the legs of the trousers. Trousers with high back fit. Lynx rubber logos and reflective details.

651076\_30 • XS-3XL





### **SEWARD WARM-UP COAT**

 $\label{eq:warm} \begin{tabular}{ll} Warm pit coat with removable hood. Insulation: 160 g/m^2. \\ ProTec technology: waterproof, windproof and breathable. \\ Water and dirt rejecting Teflon coating. \\ \end{tabular}$ 

6520160030 • 0/S

### **VALDEZ JACKET**

Insulation: 100 g/m². ProTec technology: waterproof, windproof and breathable. Water and dirt rejecting Teflon coating. All seams taped. Excellent fit. Jacket with underarm and back ventilation and reflectors to all directions. Snow lock at the jacket waist. Removable protection pads.

650077\_90 • XS-4XL



#### **VALDEZ TROUSERS**

Insulation:  $100 \text{ g/m}^2$ . ProTec technology: waterproof, wind-proof and breathable. Water and dirt rejecting Teflon coating. All seams taped. Excellent fit.

651077\_90 • XS-3XL



Warm jacket designed for touring usage. Insulation:  $140~g/m^2$ . ProTec technology: waterproof, windproof and breathable. Water and dirt rejecting Teflon coating. All seams taped. Excellent fit. Several pockets. Jacket with removable hood, lycra cuffs and underarm and back ventilation.

650069\_90 • XS-3XL

### **FAIRBANKS TROUSERS**

Designed for touring usage. Insulation: 140 g/m². ProTec technology: waterproof, windproof and breathable. Water and dirt rejecting Teflon coating. All seams taped. Excellent fit. Several pockets.

651069\_90 • XS-3XL





### **KID'S CHENA SUIT**

Insulation: Thermal Loft. Breathable, waterproof and windproof. Water and dirt rejecting Teflon coating. Taped seams. Warm removable hood. Adjustable sleeves and waist. Adjustable leg length.

**657002\_90 •** 2-6

#### **ALLEN FLEECE**

Thin microfleece. Full length zipper. Handwarmer pockets. Lynx embroidery at back. Sponsor logos.

659031 30 • XS-3XL

#### KIDS ALLEN FLEECE

Thin microfleece. Full length zipper, handwarmer pockets. Lynx embroidery at back. Sponsor logos.

**661007\_30 •** 2, 4, 6, 8, 10, 12

#### LYNX T-SHIRT

High-quality t-shirt with graphic print. 100% cotton. **662051 90** • XS—3XL

### **BARROW BEANIE**

100 % Acrilian, graphic printing.

**6652350030 •** 0/S



#### **KENAI CAP**

FlexFit, Heavy twill, Race cap with large graphic.

**6650280030 •** 0/S



### LYNX BUFF

Excellent scarf for many uses. Wear it as a scarf, neckerchief, wristband, foulard, hairband or sahariane. Made of high-quality 100% polyester microfiber. Seamless. Elastic fabric retains its original shape.



### **MODULAR 2 HELMET**

Built-in Clear Vision
Technology with opticallycorrect dual lens visor
for increased peripheral
vision and integrated
sunshield for reduced
glare. Adjustable
sunshield lowers or
raises at the touch of a
button. Front push-button
release integrated into
jaw section facilitates



manipulation when wearing gloves. BREATH EVAC fogresistant mask system and increased vent diameter control breathing airflow. Quick-release micrometric chin strap. Graphics applied with ink transfer process for high quality finish and increased scratch resistance.

445935 90F • S-3XL

### ELECTRIC VISOR FOR MODULAR 2 4475160000

### MODULAR 2 ABSORBENT MASK 10 pc/pac

4456290001F





#### LYNX XR-1 HELMET

NEW! Aramid fibre helmet for Lynx riders. ECE 2205 approved. Removable and washable cheek and head pads. Double D racing buckle. Weight 1250 g.

6640034\_00 • XS-2XL

### LYNX XR-1 PEAK

Includes attachment screws.

6690140000

#### WHAT CODE REPRESENTS YOUR SIZE?

- 1) find your size
- 2) add code to underlined space

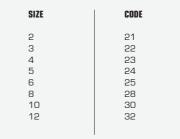
EXAMPLE:

Material number: 650041\_30

Size: L = **09** code

Complete part number: 650041**09**30

SIZE	CODE
One size XXS XS S M L XL 2XL 3XL 4XL	00 01 02 04 06 09 12 14 16
S/M L/XL	72 73
SIZE	CODE



## **DRIVE BELTS**

### 2012

Rave RS 600 417300425 Rave RE 800R E-TEC 417300391 Bave BF 600 F-TFC 417300383 Rave SC 600 E-TEC 417300383 RAVE 600 ACE 414860700 / 417300127 Rave 550 414860700 Xtrim 550 414860700 Xtrim 600 ACE 414860700 / 417300127 Xtrim SC 600 E-TEC 417300383 Xtrim BoonDocker 800R F-TEC 417300391 Xtrim Commander 600 E-TEC 417300383 Adventure Grand Tourer 600 E-TEC 417300383 Adventure Grand Tourer 1200 4-TEC 417300383 Adventure LX 600 ACE 414860700 49 Ranger 600 E-TEC 417300383 49 Ranger 600 ACE 417300127 59 YETI 550 414860700 / 417300127 59 YETI 600 ACE 414860700 / 417300127 69 YETI 600 ACE 414860700

### 2011

Rave RS 600 417300288 Rave RE 800R F-TEC 417300391 Rave RE 600 E-TEC 417300383 Rave SC 600 F-TEC 417300383 **Rave 550** 417300367 Xtrim 550 417300367 Xtrim SC 600 E-TEC 417300383 Xtrim BoonDocker 800B F-TEC 417300391 Xtrim Commander 600 E-TEC 417300383 Adventure Grand Tourer 600 E-TEC 417300383 Adventure Grand Tourer 1200 4-TEC 417300383 Adventure 600 ACE 414860700 49 Ranger 600 E-TEC 417300383 59 YETI 600 ACE 414860700 YETI 550 / PRO V-800

/ 417300127

605348425

### 2010

Rave RS 600 417300288 Rave RF 800 417300383 Rave RE 600 E-TEC 417300383 Rave LC 600 417300197 **Rave 550** 417300367 Xtrim 550 417300367 Xtrim SC 600 E-TEC 417300383 Xtrim SC 800 417300383 Xtrim Commander 600 SDI 417300383 Adventure GT 600 SDI 417300383 YETI PRO 800 / 550 605348425 YETI SUV 800 / 550 605348425

### 2009

Rave RS 600 417300288 Rave RE 800 417300383 Rave RE 600 F-TEC 417300383 Rave LC 600 / 500 417300197 Xtrim 550 415060600 Xtrim SC 600 E-TEC 417300383 Xtrim SC 800 417300383 Xtrim Commander 600 SDI 417300197 Adventure GT 600 SDI 417300197 Ranger 550 415060600 Ranger V-800 417300197 Adventure V-800 417300197 Adventure 550 LX 415060600 YETI PRO 800 / 550 605348425 YETI SUV 800 /550 605348425

### 2008

Rave 550 417300197 Rave RE 600 417300197 Rave 600 SDI 417300197 Rave 800 417300166 Rave Xtrim 800 417300166 Rave Xtrim 550 415060600 Rave Xtrim 600 SDI 417300197 Rave Racing 417300288 Adventure 600 HO SDI 417300197 Adventure LX 550 415060600 Ranger 550F 415060600 Ranger V-800 417300197 Adventure V-810 417300197 YETI V-800 605348425 YETI TUV 1300 605348425 YETI TUV 600 SDI 605348425 YETI PRO V-800 605348425 YETI 550E 605348425 Forest Fox 414633800

### 2007

Rave NDURO 550 Rave RE 600 Rave RC 600 SDI Rave RC 800 Rave XT NDURO 800 Rave XT NDURO 550 Rave XT NDURO 600 SDI Rave RC 453 Adventure 300 Adventure GT 600 HO SDI Adventure LX 600 SDI Adventure LX 550 Adventure LU Ranger Adventure V-810 YETI V800 YETI TUV 1300 YETI TUV 600 SDI YETI PRO V-800

605348425

605348425

605348425

415060600

417300197

Forest Fox	414633800
6900	417300155
ST 600 / 550F	417300155

### 

Rave NDURO 550	415060600
Rave NDURO 600	417300197
Rave RC 600 SDI	417300197
Rave RC 800	417300166
Rave XT NDURO 800	417300166
Rave Xtrim NDURO 550	415060600
Rave Xtrim NDURO 600 SDI	417300197
Rave 440	417300297
Safari 400	415060600
Adventure GT 600 HO SDI	417300197
Adventure LX 600 SDI	417300197
Adventure LX 550	415060600
Ranger 550	415060600
Ranger 600	414860700
	/417300127
YETI V-800	605348425
YETI V-1300	605348425
YETI 600 SDI	605348425
Forest Fox	414633800
6900	414633800
ST 600	417300155
ST 550F	414633800

### 

Rave 800       417300166         Adventure 800       417300166         Touring V-1000       417300197         Sport Touring 600H0       417300197         Enduro 600 SDI       417300197         Enduro Sport       417300197         Rave 440       417300288         Enduro 550       415060600         Enduro 400       415060600         Ranger V-1000       417300197         Ranger 600       41860700         Safari 400       415060600         Safari 400       415060600         59 YETI       605348425         ST 50F       414633800         ST 600       417300155         6900       414633800         Forest Fox       414633800		
Touring V-1000 417300197 Sport Touring 600H0 417300197 Enduro 600 SDI 417300197 Enduro Sport 417300197 Rave 440 417300288 Enduro 550 415060600 Enduro 400 415060600 Ranger V-1000 417300197 Ranger 600 414860700 /417300127 Ranger 550 415060600 Safari 400 415060600 Explorer 550 415060600 59 YETI 605348425 ST 550F 414633800 ST 600 417300155	Rave 800	417300166
Sport Touring 600H0       417300197         Enduro 600 SDI       417300197         Enduro Sport       417300197         Rave 440       417300288         Enduro 550       415060600         Enduro 400       415060600         Ranger V-1000       417300197         Ranger 600       414860700         /417300127         Ranger 550       415060600         Safari 400       415060600         Explorer 550       415060600         59 YETI       605348425         ST 550F       414633800         ST 600       417300155         6900       414633800	Adventure 800	417300166
Enduro 600 SDI 417300197 Enduro Sport 417300197 Rave 440 417300288 Enduro 550 415060600 Enduro 400 415060600 Ranger V-1000 417300197 Ranger 600 414860700 Again 400 415060600 Safari 400 415060600 Explorer 550 415060600 Explorer 550 415060600 S7 ST 550F 414633800 ST 600 417300155 6900 41633800	Touring V-1000	417300197
Enduro Sport 417300197 Rave 440 417300288 Enduro 550 415060600 Enduro 400 415060600 Ranger V-1000 417300197 Ranger 600 414860700 /417300127 Ranger 550 415060600 Safari 400 415060600 Explorer 550 415060600 59 YETI 605348425 ST 550F 414633800 ST 600 417300155 6900 41633800	Sport Touring 600H0	417300197
Rave 440 417300288 Enduro 550 415060600 Enduro 400 415060600 Ranger V-1000 417300197 Ranger 600 414860700 /417300127 Ranger 550 415060600 Explorer 550 415060600 Explorer 550 415060600 Explorer 550 415060600 S3 45 45 45 45 45 45 45 45 45 45 45 45 45	Enduro 600 SDI	417300197
Enduro 550 415060600 Enduro 400 415060600 Ranger V-1000 417300197 Ranger 600 414860700 /417300127 Ranger 550 415060600 Explorer 550 415060600 Explorer 550 415060600 S9 YETI 605348425 ST 550F 414633800 ST 600 417300155 6900 414633800	Enduro Sport	417300197
Enduro 400 415060600 Ranger V-1000 417300197 Ranger 600 414860700 /417300127 Ranger 550 415060600 Sefari 400 415060600 59 YETI 605348425 ST 550F 414633800 ST 600 417300155 6900 414633800	Rave 440	417300288
Ranger V-1000 417300197 Ranger 600 414860700 /417300127 Ranger 550 415060600 Safari 400 415060600 59 YETI 605348425 ST 550F 414633800 ST 600 417300155 6900 414633800	Enduro 550	415060600
Ranger 600       414860700         /417300127         Ranger 550       415060600         Safari 400       415060600         Explorer 550       415060600         59 YETI       605348425         ST 550F       414633800         ST 600       417300155         6900       414633800	Enduro 400	415060600
	Ranger V-1000	417300197
Ranger 550       415060600         Safari 400       415060600         Explorer 550       415060600         59 YETI       605348425         ST 550F       414633800         ST 600       417300155         6900       414633800	Ranger 600	414860700
Safari 400       415060600         Explorer 550       415060600         59 YETI       605348425         ST 550F       414633800         ST 600       417300155         6900       414633800		/417300127
Explorer 550 415060600 59 YETI 605348425 ST 550F 414633800 ST 600 417300155 6900 414633800	3	415060600
59 YETI     605348425       ST 550F     414633800       ST 600     417300155       6900     414633800	Safari 400	415060600
ST 550F       414633800         ST 600       417300155         6900       414633800	•	415060600
ST 600 <b>417300155</b> 6900 <b>414633800</b>	59 YETI	605348425
6900 414633800	ST 550F	414633800
	ST 600	417300155
Forest Fox 414633800	6900	414633800
	Forest Fox	414633800

### 

Rave	417300166
Ranger Mountain 800H0	417300166
Sport Touring 800 SDI	417300166
Enduro 600HO	417300197
Ranger V-1000	417300197
Sport Touring 600H0	417300197
Enduro 500	414860700
	/417300127
Ranger 600	414860700
	/417300127

Explorer 550	415060600
Racing	417300253
Enduro 550	415060600
Enduro 400	415060600
Ranger 550	415060600
Safari 400	415060600
59 YETI	605348425
ST 550F	414633800
ST 600	417300155
6900	414633800
Forest Fox	414633800

### 

417300166
417300166
417300166
417300197
417300197
417300197
414860700
/417300127
414860700
/417300127
414860700
/417300127
414860700
/417300127
415060600
415060600
415060600
415060600
414633800
414633800
414633800
414633800

### 

Rave 800

Sport Touring 800	417300127
Super Touring 700	417300127
Enduro 700	417300127
Super Touring 600	414860700
	/417300127
Super Touring 500	414860700
F 1 000	/417300127
Enduro 600	414860700
F 1 500	/417300127
Enduro 500	414860700
	/417300127
Ranger LCE	414860700
	/417300127
Racing	414860700
	/417300127
Enduro 400F / 500F	415060600
Ranger FCE	415060600
Safari 400	415060600
Explorer 500F	415060600
GLX 5900	414633800

GLX 5900 ST/LC

Forest Fox

# THE WORLD IS OUR PLAYGROUND

Nothing is more valuable than your playtime. That is why BRP is dedicated to continually finding

dedicated to continually finding new and better ways to help you enjoy your favorite powersports. From snow to water to both on and off-road fun, our passion for adventure fuels the innovations that result in the ultimate powersports experience for our customers. We value

the land and water we play on and are committed to protecting it. Our desire to thrill is paired

> with an emphasis on rider responsibility, placing personal safety above all else. So that each outing can be the most enjoyable, memorable and

thrilling experience possible. Because your free time should always be your best time.

# www.brp.com

Be with the Right People: www.brpusersclub.com



### SKI-DOO° LYNX° SEA-DOO° EVINRUDE° JOHNSON° ROTAX° CAN-AM°



















© 2011 BRP Finland Oy. All rights reserved. ® TM and the BRP logo are trademarks of Bombardier Recreational Products Inc. or its affiliates. ‡All other trademarks are the property of their respective owners. Printed in Finland. 619950259 Lynx PAC Catalogue 2012 EN

Because of our ongoing commitment to product quality and innovation, we reserve the right at any time to discontinue or change specifications, prices, designs, features, models or equipment without incurring obligation. Always consult your snowmobile dealer when selecting a snowmobile for your particular needs and carefully read and pay special attention to your Operator's Guide, safety instructions and to the safety labeling on your snowmobile. Always ride responsibly and safely. Always wear appropriate clothing, including a helmet. Always observe applicable local laws and regulations. Don't drink and drive.

Units in pictures can be equipped with optional accessories.